## FILAMENTO

## **Safety Cable Instructions**

## Installation Instructions

 Materials Needed

 Image: Cable screw thread

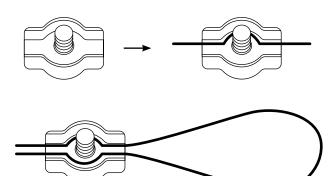
 Cable plate

 Cable locking nut

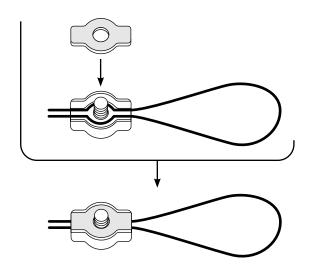
 Safety cable

 Image: Cable screw thread

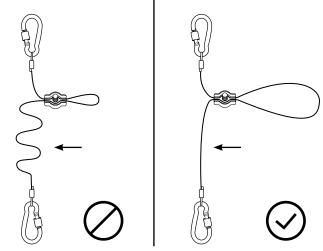
1. Pass end of safety cable through the clip on one side of the screw thread. Create a loop in the safety cable and pass back through the clip on the opposite side of the screw thread.



**3.** Place the plate over the screw thread to hold the safety cable securely.



2. IMPORTANT: Make sure there is NO slack in the safety cable.



**4.** Place the locking nut over the screw. Use a 10mm socket to tighten the locking nut. Finished!

